

De Havilland Place is part of a growing community on the edge of Kings Hill – a flourishing new village in Kent.

It's surrounded by beautiful, rural landscapes, and yet the village centre is just a 15-minute walk away. And you can drive to the picturesque town of West Malling in five minutes, vibrant Maidstone in 15 minutes and Royal Tunbridge Wells in 28 minutes.

Travel further afield is also straightforward from De Havilland Place, making it ideal for commuting. Major road links including the A228, M20 and M2 are close at hand and West Malling train station is just a 4-minute drive away. You can be in central London in just over an hour. And, for trips abroad, you can be at Gatwick Airport or Ashford International station in less than 40 minutes and Folkestone or Dover in less than an hour.





We have 25 brand new homes for sale at De Havilland Place on a shared ownership basis, which makes buying in this dream location more affordable.

These thoughtfully designed, spacious homes include 6 one-bed apartments, 14 two-bed apartments, 1 two-bed coach house and 4 three-bed houses. So, there's a place for you here, whether you're buying alone, with a partner or as a small or growing family.



4

Adventuring


Outdoors

Green space has been prioritised at Kings Hill to provide pleasant play areas, allotments and parks. The closest, Kings Hill Linear Park, is just a 7-minute walk or 3-minute cycle from De Havilland Place.

On the outskirts of the village, a 4-minute drive away, is Manor Park Country Park with a variety of natural habitats to explore. And a 9-minute drive away is the even larger Leybourne Lakes Country Park, popular with walkers, cyclists and water sports enthusiasts.

For days beside the seaside, it's just 45 minutes to Whitstable and an hour to Margate. And you can be in the glorious High Weald or Kent areas of outstanding natural beauty in less than half an hour.





Get sporty

Kings Hill boasts several sports facilities and communities, including football, tennis, cycling and cricket clubs, and outdoor fitness sessions. Kings Hill Sports Park has pitches, courts and more. And David Lloyd leisure centre and the 24-hour gym, Infinity Fitness UK, are both just a 4-minute cycle from De Havilland Park. While Kings Hill Golf Club is a 4-minute drive.

Places to meet,

eat and drink

Whether you're meeting friends for dinner or heading for a quiet coffee, there's a range of venues to welcome you at Kings Hill's Liberty Square. Head to Costa for coffee, The Greedy Goose for tapas, The Spitfire for pub classics and Turmeric Square for fine Indian food.

West Malling, a 5-minute drive away, offers more options, such as seafood bistro Franks, gastropub The Farm House and upscale restaurant Chef's Table. And Maidstone, a 15-minute drive away, is home to a plethora of great cafés, pubs, bars and restaurants.

Entertainment for all ages

Maidstone is also the place to go for a wide variety of entertainments. From blockbusters at the Odeon cinema to bouldering at The Climbing Centre, crazy golf at Prison Island, comedy and more at Hazlitt Theatre and local bands at the Maidstone Fringe Festival.

Back in Kings Hill, the Control Tower Gallery, community centre and the sports park all host events throughout the year. From modern art exhibitions to children's story time to Christmas crafting.



Shop local and in the city

The weekly shop is easy at De Havilland Place, with Aldi, Asda and Little Waitrose just a 3-minute drive away at Liberty Square. West Malling's high street is home to a variety of independent stores. And Maidstone's Fremlin Walk and The Mall shopping centres are the places to go for well-known brands such as House of Fraser, Zara and Next. For big-city shopping, London's flagship stores are around 1.5 hours away.

Good local schools

The school run is easy from De Havilland Place.

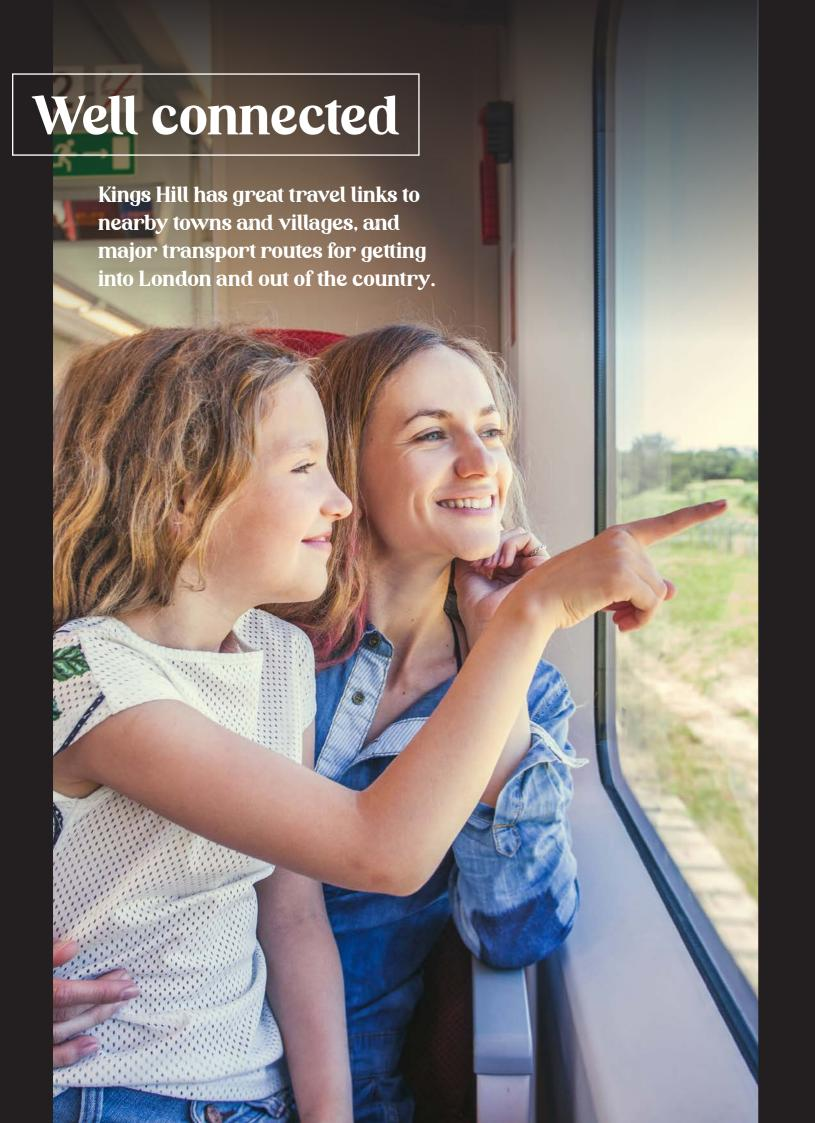
Valley Invicta Primary School is only a 13-minute walk, and Kings Hill Pre-School, Bright Horizons Day Nursery and Kings Hill Primary and Nursery School are around a 17-minute walk. All have good Ofsted ratings, as does The Malling – a secondary school just a 9-minute drive away.

Handy amenities

The village is also well-served with medical facilities; at Liberty Square, there's a doctor's surgery, a pharmacy, a dentist and an optician.



8



10



By Car

De Havilland Place is just a 2-minute drive from the A228 and a 6-minute drive from the M20, which lead to the A2 and M2 and give easy access into London and out to the coast.

Journey times from De Havilland Place by car:*

West Malling

2 miles / 5 mins

Maidstone

9 miles / 15 mins

Folkestone

41 miles / 45 mins

Royal Tunbridge Wells

15 miles / 28 mins

Ashford

28 miles / 35 mins

Whitstable

34 miles / 45 mins

Dover

48 miles / 53 mins

Margate

50 miles / 1 hr

London

30 miles / 1 hr 10 mins



By Bus

Tower View bus stop is just a 5-minute walk from De Havilland Place and is on regular routes to West Malling and Maidstone.



By Train

West Malling Station

1.4 miles / 4-min drive 12-min cycle / 34-min walk

Journey times from there:**

East Malling

3 mins

Maidstone

7 mins

Bearsted

17 mins

Swanley

25 mins

Bromley South

38 mins

London Victoria

56 mins

Ashford International

44 mins



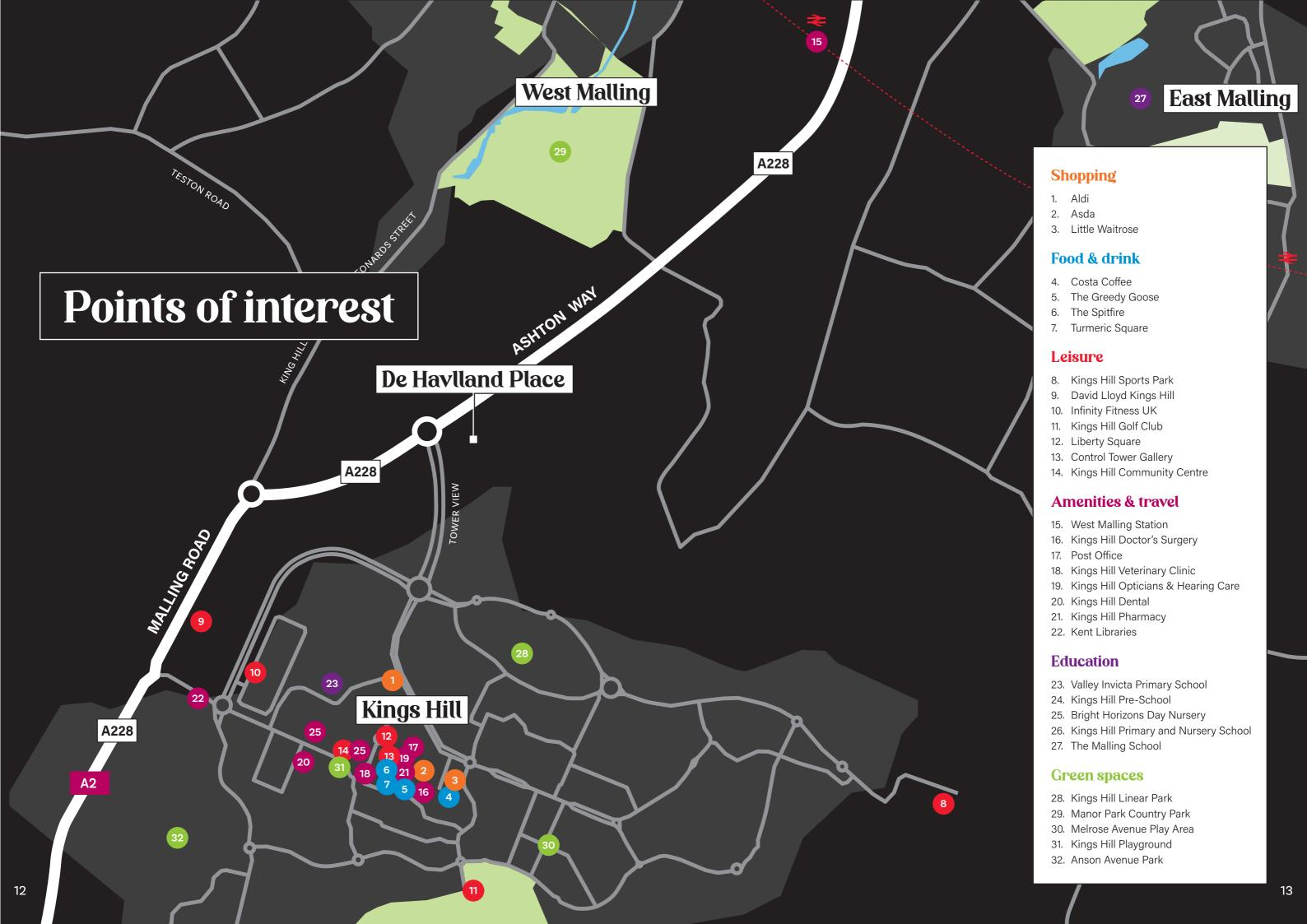
By Plane


Gatwick Airport

37 miles / 38-minute drive

Heathrow Airport

58 miles / 1hr drive





Kitchen

- Symphony kitchen 'Hacienda' range wall and floor units in Platinum
- □ 40mm 'Marble Siroco' laminate worktops with upstand
- □ Stainless steel spalsh back
- □ Stainless steel 1.5 bowl sink
- Zanussi oven and hob
- Zanussi cooker hood extractor
- Zanussi integrated fridge freezer
- □ Zanussi washing machine

Bathroom

- □ White close-coupled toilet
- □ White hand basin with chrome mixer tap
- □ White steel bath with bath panel
- □ Chrome thermostatic mixer for bath and hand held shower hose
- □ Tiling around bath and behind sink
- □ Chrome towel radiator
- □ 400x600 mirror

En-suite

- □ White close-coupled toilet
- □ White hand basin with chrome mixer tap
- Mira thermostatic shower
- □ Tiling in shower enclosure and behind sink

Finishes

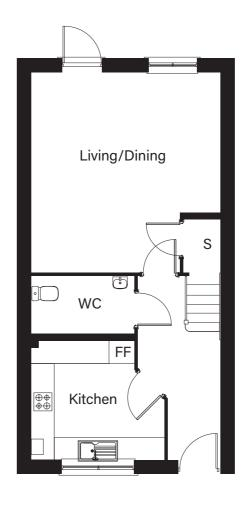
- □ White, 6-panel internal doors
- □ Walls white emulsion
- □ Ceilings white matt emulsion
- □ Woodwork white satin

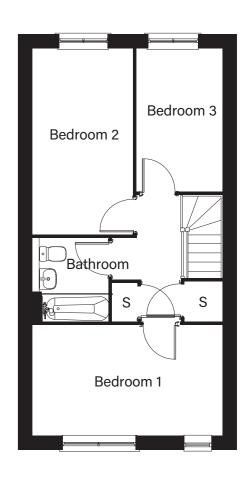
Heating & electrics

- □ Ideal LOGIC combination boiler
- □ Window trickle ventilators with mechanical extractor fans
- □ Optical smoke detector
- □ Carbon monoxide detector

15







3 Bed House

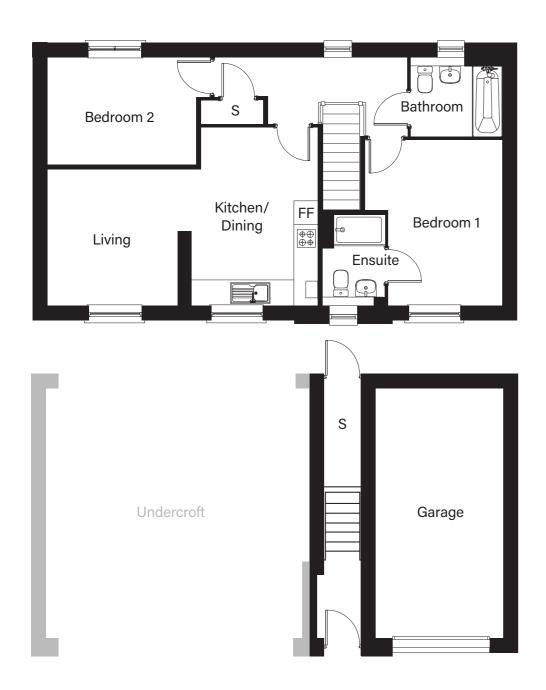
PLOTS 143 & 144*

FF = Integrated Fridge Freezer S = Storage * = Handed

Kitchen	3.10m x 3.39m
Living/Dining	5.08m x 4.83m
Bedroom 1	2.85m x 4.83m
Bedroom 2	4.73m x 2.58m
Bedroom 3	3.65m x 2.18m
Bathroom	2.13m x 1.73m
Total Floor Area	95.28m²

Dimension shown are technically correct but include the inbuilt wardrobe space as well. All floor plans in this brochure are for general guidance only. All room dimensions are subject to a + / - 50mm (2") tolerance. Measurements are from plans and 'as built' dimensions may vary slightly. Any dimensions shown are not intended to be used for carpet sizes, appliances, spaces or items of furniture. These particulars do not constitute any part of an offer or contract.





2 Bed Coach House

PLOT 142

FF = Integrated Fridge Freezer S = Storage

* = Handed

Kitchen/Dining	3.10m x 4.31m
Living	3.17m x 3.30m
Bedroom 1	2.80m x 4.01m
Bedroom 2	4m x 2.62m
Bathroom	2.25m x 1.94m
En-Suite	1.48m x 1.22m
Total Floor Area	71.89m²



Dimension shown are technically correct but include the inbuilt wardrobe space as well. All floor plans in this brochure are for general guidance only. All room dimensions are subject to a + / - 50mm (2") tolerance. Measurements are from plans and 'as built' dimensions may vary slightly. Any dimensions shown are not intended to be used for carpet sizes, appliances, spaces or items of furniture. These particulars do not constitute any part of an offer or contract.



